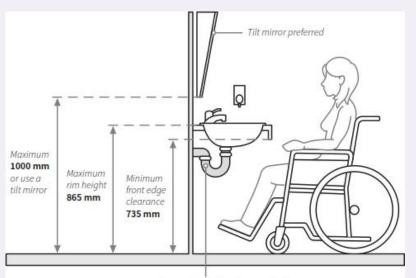
Best Practice Templates of Accessible Hotel Rooms and Bathrooms



Exposed parts to be insulated or guarded

August 2017



CREATING ACCESSIBLE HOTELS IN ALBERTA - Templates of Accessible Hotel Rooms and Bathrooms

Copyright © 2017, Voice of Albertans with Disabilities, incorporated 1973.

Sections of this paper may be reproduced with acknowledgement to Voice of Albertans with Disabilities.

While all reasonable care has been taken in the preparation of this publication, no liability is assumed for any errors or omissions.

This project was made possible by the Human Rights Education and Multiculturalism Fund.

Published and distribute by Voice of Albertans with Disabilities 106-10423 178 Street NW Edmonton, Alberta T5S 1R5 Phone: 780-488-9088 Email: vad@vadsociety.ca Web: www.vadsociety.ca Facebook: VADisabilities Twitter: @VADisabilities



Human Rights Education and Multiculturalism Fund

Voice of Albertans with Disabilities (VAD) are pleased to present best practice templates for accessible hotel rooms and bathrooms.

These templates meet the requirements of the Alberta Barrier-Free Design Guide and the Alberta Building Code. They also include features identified in the *Creating Accessible Hotels in Alberta* project by both persons with disabilities and hotel managers/owners as best practice ideas. Templates provide information on the following:

- Double Queen Bed Room Layout
- Single Queen Bed Room Layout
- Double Bed Room with Pullout Sofa Layout
- Specific measurements and design for Bed Elevation, Wardrobe Elevation and Height Switches
- Accessible Bathroom requirements

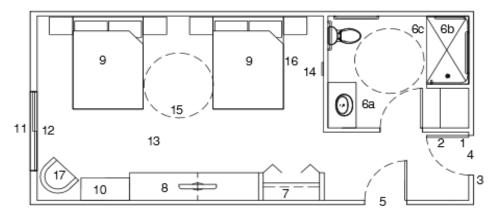
This document can be used by hotels to conduct a selfassessment on what they can do to improve the guest experience of persons with disabilities at their properties and assist builders during renovations and new builds in the hotel industry.



HOTEL ROOMS

- 4 -

Double Queen Bed Room Layout



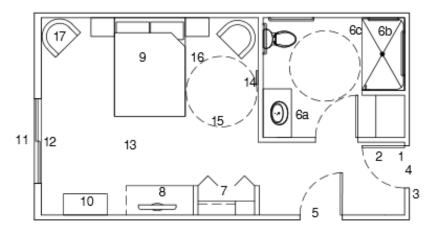
- Automatic door with hold opener delay 30 seconds
- Peep holes at designated height 1000 mm

 1100 mm
- 3. Push plate to operate door opener
- 4. Door openings 850 mm min.
- 5. Door to connecting suite
- 6a. Slip resistent bathroom flooring
- 6b. Non-slip shower flooring
- 6c. Solid threshold not to exceed 13 mm -use soft rubber
- Wardrobe with shelving and pull down hanging rack
- 8. Dresser and TV

9. Bed

- 10. Work table for computer
- 11. Level floor access to balcony
- 12. Curtains min. 6-8 inches above floor
- Flooring with low pile carpet or resilient flooring tiles
- 14. Door bell and audio/ visual alarm
- 15. Turning radius 1500 mm min.
- 16. Open under bed for use of lift
- 17. Chairs have arms

Single Queen Bed Room Layout



- Automatic door with hold opener delay 30 seconds
- Peep holes at designated height 1000 mm

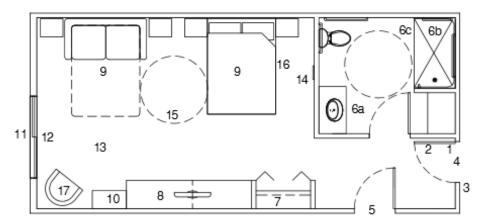
 1100 mm
- 3. Push plate to operate door opener
- 4. Door openings 850 mm min.
- 5. Door to connecting suite
- 6a. Slip resistent bathroom flooring
- 6b. Non-slip shower flooring
- 6c. Solid threshold not to exceed 13 mm -use soft rubber
- Wardrobe with shelving and pull down hanging rack
- 8. Dresser and TV

- 9. Bed
- 10. Work table for computer
- 11. Level floor access to balcony
- 12. Curtains min. 6-8 inches above floor
- Flooring with low pile carpet or resilient flooring tiles

6

- 14. Door bell and audio/ visual alarm
- 15. Turning radius 1500 mm min.
- 16. Open under bed for use of lift
- 17. Chairs have arms

Double Bed Room with Pullout Sofa Layout



- Automatic door with hold opener delay 30 seconds
- Peep holes at designated height 1000 mm

 1100 mm
- 3. Push plate to operate door opener
- 4. Door openings 850 mm min.
- 5. Door to connecting suite
- 6a. Slip resistent bathroom flooring
- 6b. Non-slip shower flooring
- 6c. Solid threshold not to exceed 13 mm - use soft rubber
- Wardrobe with shelving and pull down hanging rack
- 8. Dresser and TV

- 9. Pull out couch / Bed
- Work table for computer
- 11. Level floor access to balcony
- 12. Curtains min. 6-8 inches above floor
- Flooring with low pile carpet or resilient flooring tiles

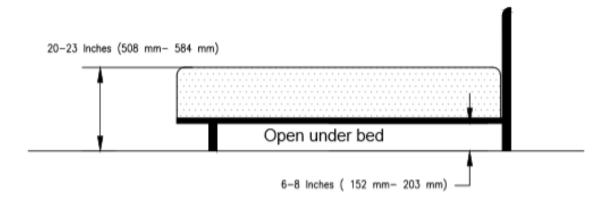
- 7 -

- 14. Door bell and audio/ visual alarm
- 15. Turning radius 1500 mm min.
- 16. Open under bed for use of lift
- 17. Chairs have arms

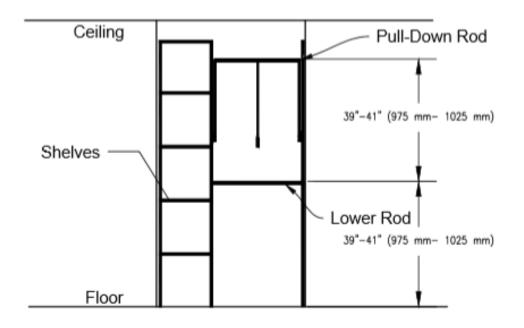
Bed Elevation, Wardrobe Elevation and Height Switches

- 8

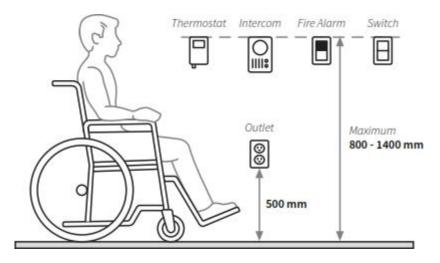
Bed Elevation



Wardrobe Elevation



Height of Switches

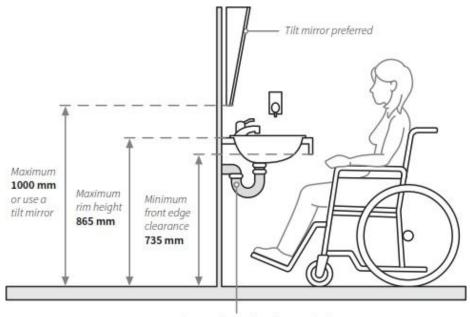


Barrier-Free Design Guide

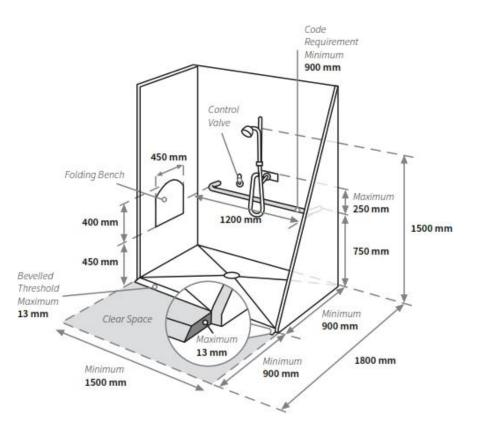


Accessible Bathrooms



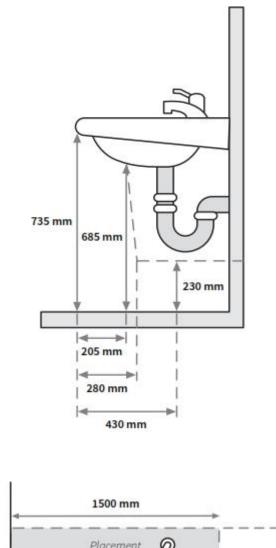


Exposed parts to be insulated or guarded



Barrier-Free Design Guide

- 12 -



Barrier-Free Design Guide